



A guide to the benefits of growing native plants Vot invasive plants in Union County, New Jersey.



Introduction

When selecting plants for the garden or yard, the major line of thought goes towards the ornamental appeal of the plant. Very little thought is paid to possible ecological consequences of introducing that plant into a new environment. Consequences like displacement, foreign diseases, and disproportionate competition are just some of the many outcomes of inadvertently planting an invasive plant species.

An invasive plant is a plant that is not native to the land and does not belong here. These plants have few, if any, natural controls like insects or disease that might keep their populations in check.

Invasive plants can cause serious ecological damage and threaten the health of many native species.

Native plants, or plants that belong to an area, are adapted to the existing soil and weather conditions, are better at controlling soil erosion, take up storm water more effectively, attract native wildlife, and can increase the biodiversity of an ecosystem. They should always be planted in lieu of invasive plants.

This booklet is designed to educate homeowners and gardeners alike of the benefits of planting native plants rather than invasive plants. Although there are many, many invasive plants present in New Jersey, this booklet focuses on just a few of the more commonly chosen species and provides some native substitutes.

"Through this, my Girl Scout Gold Award, I hope to encourage residents to 'Plant This, Not That'!"

- Natalie Salinardo, Girl Scout Gold Award

Table of Contents

Grass

Switchgrass vs Chinese Silvergrass	<u>?</u> -(
Shrubs & Perennials	
Dense Blazing Star vs Purple Loosestrife	1-3
Fragrant Sumac vs Morrow's Honeysuckle	5-7
Possumhaw vs Winged Burning Bush8	3-9
Summer Sweet vs Butterfly Bush	1
Virginia Sweetspire vs Japanese Barberry12-	13
Trees	
Red Maple vs Norway Maple14-	13
White Fringetree vs Callery Pear16-	17
Vines & Groundcover Plants	
Christmas Fern vs Common Periwinkle	19
Red Bearberry vs English Ivy	2
Beware the Bamboo!	22
Eradication Methods and Regulations	23
Glossary and Resources	24
Nearby Nursery Listings	2

On the Cover

Pictured from left to right: the Dense Blazing Star (liatris spicata), a tall, flowering perennial native to this area is preferred over the invasive Purple Loosestrife (Lythrum salicria). Please see pages 4 and 5 to learn more.

Plant This Grass

NATIVE

Switchgrass

Panicum virgatum

Switchgrass is a warm-season grass with a purplish seedhead. Its fall color, a pale yellow, persists throughout the winter.



- Perennial
- 3-6 feet
- Light Requirements: sun, part shade
- Soil Requirements: dry to moist and tolerates sandy, sandy loam, medium loam, clay loam, clay, limestone-based
- Water Use: medium

Switchgrass provides cover and nesting material for many songbirds and gamebirds. It attracts butterflies and birds and is very deer resistant.

Not That Grass

INVASIVE



Chinese Silvergrass

Miscanthus sinensis

Chinese silvergrass is a short inconspicuous grass with silvery tips and feathery pink or silver flowers. It is an invasive species, originating in Southeast Asia.



- Perennial
- 1-2 feet

- Light Requirements: prefers full sun
- Soil Requirements: grows in a variety of soils including well-drained and nutrient poor

Chinese silvergrass displaces many native species and form large patches due to its ability to grow in areas not suitable for agriculture like roadsides and steep embankments.

Why?

Plant This Perennial Not That Perennial

NATIVE

Dense Blazing Star

Liatris spicata

Dense blazing star is a taller shrub with purple flower spikes, often described as fuzzy or feathery.



- Perennial
- 3-4 feet
- Blooms July-September

- Light Requirements: sun
- Soil Requirements: moist, well-drained soils
- Water Use: medium

INVASIVE



with magenta flowers spikes, rounded at the base. It is an invasive species, originating in Eurasia: Great Britain and southern Europe to Russia, Japan, and China.



- Perennial
- 4-10 feet

- Blooms June-September
- Readily adaptable to soil and light



Dense blazing star's fragrant flowers and nectar attract butterflies, bees, and other insects.

Purple loosestrife outcompetes and displaces many native plants. It provides some food for animals, but is a much lower source of nutrition compared to the native plants. It also reduces coverage and habitat land for waterfowl.

Why?

NATIVE

Fragrant Sumac

Rhus aromatica

Fragrant sumac is a deciduous shrub with blue-green leaves that turn an assortment of colors including orange, red, purple, and yellow in the autumn. It has dark-red berries and yellow flowers.



• Light Requirements: tolerates sun,

- Soil Requirements: dry or moist rocky soils Tolerates sandy, sandy loam, medium loam, clay loam, clay, rocky, caliche type, limestone-based
- Water Use: low



• Blooms April-June

part shade, shade

Perennial

• 6-12 feet

Fragrant sumac is very deer and drought resistant, as well as generally disease and pest-free. Its berries provide winter food for many small animals. It also attracts birds, butterflies, and bees.

Not That Shrub

INVASIVE



Morrow's Honeysuckle

Lonicera morrowii

Morrow's honeysuckle is a small deciduous shrub with hairy stalks and red-orange berries. It is an invasive species, originating in Japan and Korea.



- Perennial
- Up to 7 feet

- Blooms April-May
- Light Requirements: shade tolerant

Morrow's honeysuckle displaces many native plants. Its berries and seeds cannot match the nutritional value of native honeysuckle. It encourages nest predation because it cannot provide enough protection for nesting birds.

Why?

NATIVE

Possumhaw

viburnum nudum

Possumhaw is a dense deciduous shrub with clusters of white flowers and pink or red fruit.



- Perennial
- 6-12 feet
- Blooms June-July

- Light Requirements: tolerates sun, part shade, shade
- Soil Requirements: wet or dry, acidic
- Water Use: medium

Not That Shrub

INVASIVE



Winged Burning Bush

Euonymus alatus

Winged burning bush, also called winged euonymous, is a deciduous shrub earning its name from its intense red fall foliage. It is an invasive species, originating from Japan and China.



- Perennial
- 5-10 feet, can grow up to 20 feet
- Blooms late spring
- Light Requirements: tolerates heavy shade



Possumhaw's fruit attracts gamebirds, songbirds, shorebirds, and mammals. It is does very well in wet soils, more than other viburnums.

The winged burning bush grows in inpentrable, dense thickets displacing many native plants.



NATIVE

Summer Sweet

Clethra alnifolia

Summer sweet, also called sweet pepperbush, is a small deciduous shrub with many clusters of white flowers.



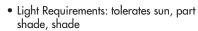


• Soil Requirements: moist, wet, acidic

Water Use: high



- 3-12 feet
- Blooms July-August





Summer sweet is remarkably free of disease, insect, or physiological problems. It has high salt-spray tolerance and is an excellent addition to coastal gardens. Its berries and flowers attract birds, bees, butterflies, and hummingbirds.

Not That Shrub

INVASIVE



Butterfly Bush

Morus alba

Butterfly bushes are medium sized shrubs that have a range of colorful flowers. They attract many butterflies, moths, and hummingbirds. This is an invasive species. originating in China.



- Light Requirements: full sun, part sun
- Soil Requirements: sand to loam
- Water Use: dry to medium

Butterfly bushes can produce a million seeds in one seasoncarried by animal or by wind. It displaces many native species, creating dense thickets. Although this bush does attract many pollinators, the pollinators prefer native plants.*



*Please note that some nurseries and breeders claim that they sell sterile butterfly bushes—this is almost never the case. "Sterile" plants have historically often reverted back to the pollen producing original version.

10 11

Perennial

• 2-15 feet

Blooms early spring to first frost

NATIVE

Virginia Sweetspire

Itea virginica

Virginia sweetspire is a small deciduous shrub with small white flowers and reddish purple fall foliage.





- 3-8 feet
- Blooms April-June
- Light Requirements: part shade

• Soil Requirements: moist, acidic. Will tolerate sandy, sandy loam, medium loam, clay loam, and clay

• Water Use: high

Virginia sweetspire is a plant used often for erosion control, and, as it can tolerate swamp-like areas, is perfect to plant by a river. It also provides cover and nectar for animals.

Not That Shrub

INVASIVE



Japanese Barberry

Berberis thunbergii

Japanese Barberry is a spiny deciduous shrub with oval shaped leaves that range from green, bluish green, or even dark reddish purple. It blooms with pale yellow flowers and has bright red berries. It is an invasive species, originating in Japan.



Perennial

• 2-8 feet

Blooms April-May

• Light Requirements: tolerates full sun or deep shade

Japanese Barberry forms dense thickets, which displaces many native plant species. It alters the pH of the soil and can alter nitrogen levels and the depth of the litter layer in forests. Few animals chose to feed on the berries. Research shows a link between Lyme disease & Japanese barberry.

Why?

*Please note that some nurseries and breeders claim that they sell sterile Japanese Barberry—this is almost never the case. "Sterile" plants have historically often reverted back to the pollen producing original version. 13

Plant This Tree

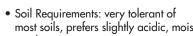
NATIVE

Red Maple

Acer rubrum

Red maple is a large deciduous shade tree with red flowers and a brilliant autumn foliage.





• Water Use: high

- Perennial
- 50-100 feet
- Blooms March-April
- Light Requirements: sun, part shade

most soils, prefers slightly acidic, moist conditions



Red maple is an important tree for small mammals, birds, and insects. It has a special value to honey bees.

Not That Tree

INVASIVE



Norway Maple

Acer platanoides

Norway maple is a large deciduous tree with dark green broad leaves that turn yellow in the fall. It has milky sap. It is an invasive species originating in Europe and Western Asia.



Perennial

• Up to 90 feet

• Light Requirements: tolerant of wide range of light conditions

• Soil Requirements: tolerant of wide range of soil conditions

Norway maples cast a deep shade on the forest floor, preventing other plants from growing and displacing native species. They can decrease nutrient availability in the soil.

Why?

Plant This Tree

NATIVE

White Fringetree

Chionanthus virginicus

White fringetree is a showy deciduous tree with large white blossoms. It can have dark blue fruit and has dark green leaves. White fringetree is one of the last trees to bear leaves in the spring and often appears dead until then.



- Perennial
- 15-30 feet
- Blooms April-May

- Light Requirements: part shade

Not That Tree **INVASIVE**



Callery Pear Pyrus calleryana

Callery pear is a large, sometimes thorny tree with white flowers and hard, woody fruits. Its leaves are dark green and leathery but turn scarlet or purple in the fall. It is an invasive species, originating in China and Vietnam.



- Light Requirements: prefers full sun but will tolerate shade
- Water Use: will tolerate drought

 Perennial • 30-50 feet

• Soil Requirements: loose, moist, sandy

• Water Use: high

White fringetree's berries, twigs, and foliage are used by many animals for food and shelter.

Callery pear forms dense thickets that make it difficult for native plants to grow. It produces an impressive amount of seeds, spread by birds and small animals alike. This tree has no natural controls like insects or diseases.

• Blooms early spring

Why?

Plant This Groundcover

NATIVE

Christmas Fern

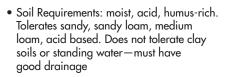
Polystichum acrostichoides

Christmas fern is an evergreen fern with glossy green fronds. It grows in clusters and is a good groundcover.



• Light Requirements: part shade, shade and

does not tolerate too much sun



• Water Use: medium



Perennial

• 1-2 feet

Christmas fern offers exceptional cover for many small animals.

Not That Groundcover

INVASIVE



Common Periwinkle

Vinca minor

Common periwinkle is an evergreen vine that usually grows as a mat on the forest ground. It has dark green leaves and its flowers range in color from blue to lavender to white. This is an invasive species, originating in Europe.



- Perennial
- 3-6 inches
- Blooms midspring-summer

- Light Requirements: sun, heavy shade
- Soil Requirements: tolerant of a variety of soil conditions but prefers well-drained and rich

Common periwinkle grows rapidly and forms dense mats along the forest floor, displacing many native species.

Why?

NATIVE

Red Bearberry

Arctostaphylos uva-ursi

Red bearberry is a trailing, small evergreen shrub that can be used as a groundcover with leathery leaves that change from dark green to reddish-purple in autumn. It has pink or white flowers and bright red berries.





- Perennial
- 3-5 feet-spreads up to 15 feet
- Blooms March-June

- shade, shade
- Soil Requirements: dry or moist sandy, rocky, acidic. Soil should not be fertilized
- Light Requirements: tolerates sun, part
- Water Use: low



Red Bearberry is very heat, cold, and drought resistant. It attracts butterflies and hummingbirds. Its berries are favored by animals and are edible. Native Americans cooked with them as well as used them for treatment of kidney diseases and urinary tract infections.

Not That Vine

INVASIVE



English Ivy

Hedera helix

English Ivy is an evergreen vine with dark areen leaves with white veins. It can also produce small clusters of pale yellow-green flowers under certain conditions after years. It is an invasive species, originating in Europe, western Asia, and northern Africa.



- Perennial
- Light Requirements: tolerates a range of light conditions
- Soil Requirements: slightly acidic, moist but not too wet

English ivy girdles and kills trees and branches. Its weight makes host trees susceptible to collapse. On the ground, it is dense, displacing other native plants. It hosts pathogens that are dangerous to many trees and other native plants.

Why?

Do Not Plant This

Beware the Bamboo!

Common bamboo

Bambusa vulgaris



Golden bamboo

Phyllostachys aurea



Arrow bamboo

Pseudosasa japonica



- Bamboo is a reedy like grass that grows like crazy. It has woody stems and green, limp leaves. This is an extremely invasive species, originating in Asia.
- Light Requirements: full sun, shade
- Soil conditions: will tolerant almost all soil conditions but prefers acidic loam

Why?

Bamboo is the fastest growing woody grass in the world, growing up to 3 inches a day. They form intensely dense thickets that are impossible to get through, thus displacing many native species. They spread vigorously and often can get out of control. Once bamboo is planted, it is almost impossible to eradicate.

Eradication Methods

Educate yourself about which plants are invasive and which native. The best method of prevention and control is not planting an invasive species in the first place. However, if you do discover an invasive species, here are some methods to eradicate the plant.

MECHANICAL

Hand pulling

Pull as soon as plants are long enough to grasp and before they can produce seeds.

Frequent mowing/cutting

Most effective when combined with herbicide treatment

http://www.njisst.org/eradication/InvasivePlantEradicationStrategies.pdf

HERBICIDE

Basal Bark Method

"Prepare a mixture of 25% triclopyr plus 75% horticultural oil and apply to the basal parts of the shrub to a height of about a foot from the ground. Thorough wetting is necessary for good control; spray until run-off is noticeable at the ground line."

Cut Stem Method

"Cut stems at or near ground level and immediately apply a 25% solution of glyphosate or triclopyr mixed in water to the cut stump surface, making sure to cover the entire surface."

Glyphosate—non-selective herbicide, will kill or harm other plants that come into contact with spray.

Triclopyr—selective herbicide, will only kill broadleaf plants. Can be used in grasslands or where desirable grasses grow.

WARNING: READ LABELS CAREFULLY AND FOLLOW ALL INSTRUCTIONS

- Recommended personal protective gear and clothing
- Can cause groundwater contamination

For a full overview of eradication regulations and tips, go to: http://www.njisst.org/eradication.htm

GLOSSARY

Annual: living only one year or growing season.

Perennial: having a life cycle lasting more than two years.

Deciduous: shedding the leaves annually, as certain trees and shrubs.

Displacement: taking up or over areas usually reserved for native plant species,

leaving the native plants nowhere to grow.

Girdle: the choking of a tree branch, often by a vigorously wrapped vine.

Loam: a rich soil containing a mixture of sand, silt, and clay.

Mesic: growing in conditions of medium water supply.

Monoculture: a single, homogeneous culture without diversity or dissension.

Resources

Please be sure to carefully research all plants before adding them to your garden. For more information regarding a plant's native status, go to:

http://plants.usda.gov/java/

http://www.wildflower.org/plants/

http://npsnj.org/

For a full overview of eradication regulations and tips, go to:

http://www.njisst.org/eradication.htm

Contact the NJ Invasive Species Strike Team

(908) 722-1200

http://www.njisst.org/observation.htm

Support our local parks by participating in the Union County Adopt-A-Park Program.

Residents can learn more about native and invasive plants and help to remove invasives from our parks.

For more info visit our website: http://ucnj.org/

Nearby Nurseries

Listed below are just a few nurseries throughout Union County that carry some of the native plants mentioned in this booklet.

Amberg Perennial Farm and Garden Center

2100 Lamberts Mill Rd Scotch Plains, NJ (908) 233-0873

Hall's Garden Center

700 Springfield Ave Berkeley Heights, NJ (908) 665-0331

Parker Gardens

1325 Terrill Rd Scotch Plains, NJ (908) 322-5552

Schieferstein Farm

393 Madison Hill Rd Clark, NJ (732) 388-3273

Williams Nursery

524 Springfield Ave Westfield, NJ (908) 232-4076